

FlushMount2000

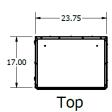
Commercial Air Purification System

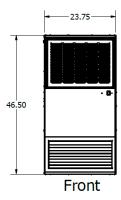
For the large, open spaces with suspended ceilings and heavy contaminant loads, the FlushMount2000 is the performance choice for demanding environments. Bring your customers pure air and a better experience, even in heavy smoke/contaminant situations.

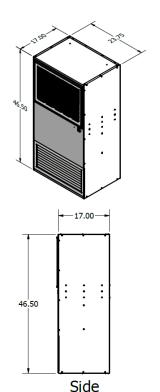


Dimensions	Noise Level	Weight	CFM	Finish	Speeds
46.5" L x 23.75"W x 17" H	5'- 67 db	135 lbs	1650	White or Black*	Dual Speed
		Ĭ		Misc.	
Horsepower	Volts	Watts	Amps	Misc.	

DIMENSIONAL DRAWINGS







STANDARD FILTERS

The FlushMount2000 comes with a one-year supply of standard filters

- 12" Proprietary High Efficiency Filter
- Carbon Pads
- Pre-Filters

ADDITIONAL FILTERS

The following filters can be added to the FlushMount2000 for additional filtering in highly saturated areas

6" Carbon V-Bank